RESPONSE TO THE GREAT EAST JAPAN EARTHQUAKE

At 2:46 p.m. on March 11, 2011, the largest earthquake in recorded Japanese history, with a magnitude of 9.0 on the Richter scale, struck off the coast of Sanriku, causing unprecedented damage to the Tohoku and Kanto regions, with violent tremors and a massive tsunami. The Japan Meteorological Agency named this earthquake, "The 2011 off the Pacific coast of Tohoku Earthquake," while the Japanese government decided to collectively call the disaster "The Great East Japan Earthquake," which referred to the damage caused by the earthquake, the subsequent tsunami, and aftershocks.

Responding to this devastating disaster, the non-life insurance industry and the Japanese government were united to take initiatives to promptly and steadily make insurance payouts to support the reconstruction of the lives of policyholders.

SUMMARY OF THE GREAT EAST JAPAN EARTHQUAKE

Outlook of the Earthquake

(i) Date and Time: Friday, March 11, 2011, 14:46 JST (05:46 UTC)

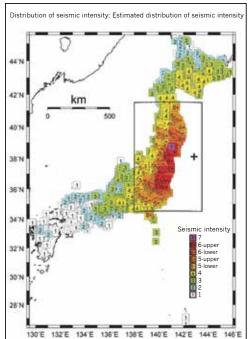
- (ii) Hypocenter: Sanriku-oki (N38.1, E142.5)
- (iii) Depth: 24 km
- (iv) Magnitude: 9.0
- (v) JMA Seismic Intensity:

The intensity of 7 was recorded in Kurihara City, Miyagi Prefecture, and the intensity of a 6-upper was recorded in 34 cities and towns in four prefectures of Miyagi, Fukushima, Ibaraki and Tochigi, in addition to a wide area of Japan from Hokkaido to Kyushu, mainly in the eastern part of Japan, where the intensity of between a 6-lower and 1 was recorded.

(vi) Number of aftershocks:

The number of aftershocks so far (as at noon, August 4, 2014) is as follows.

Maximum seismic intensity	No. of aftershocks		
6-upper	2		
6-lower	2		
5-upper	15		
5-lower	47		
4	261		



Sources: "Monthly Report on Earthquakes and Volcanoes in Japan, March 2011" of the Japan Meteorological Agency



Summary of damage (as of March 7, 2014)

(i) Casualties:	Death:	18,958 people
	Missing:	2,655 people
	Injured:	6,219 people
(ii) Residential damage:	Total collapse:	127,291 houses
	Half collapse:	272,810 houses
	Partially collapse:	766,097 houses

* Prepared by JER based on "Monthly Report on Earthquakes and Volcanoes in Japan, March 2011" of the Japan Meteorological Agency and "The 2011 off the Pacific coast of Tohoku Earthquake (the Great East Japan Earthquake) (No. 149)" of the Fire and Disaster Management Agency

INITIATIVES TAKEN IN THE WAKE OF THE GREAT EAST JAPAN EARTHQUAKE

1. Initiatives taken by the non-life insurance industry

To carry out the social mission of earthquake insurance, "Contribute to establishing a stable living for the victims," the General Insurance Association of Japan (the "GIAJ") established an "Earthquake Insurance Central Command," and the non-life insurance industry united across all member companies to take the initiatives described below. As a result, as of March 31, 2014, the overall non-life insurance industry paid earthquake insurance of approximately 1,257.9 billion yen.

(1) Enhancement of information provision to customers

The GIAJ prepared posters (approximately 80,000 sheets) and leaflets (approximately 546,000 copies) that presented inquiry addresses and telephone numbers of non-life insurance companies, and presented and distributed them mainly to municipal government offices and evacuation centers. It also published a list of inquiry addresses of member companies in 18 newspapers, while it broadcast 500 radio commercial messages about the inquiry addresses of the GIAJ, and released advertising (on 12 regional television stations in affected areas) to encourage policyholders to make earthquake insurance claims. Moreover, it introduced special measures to the no-entry zone and other areas in the wake of the accident at the Fukushima Daiichi Nuclear Power Plant, and published payments of earthquake insurance in two newspapers in Fukushima Prefecture.

(2) Strengthening support for customers who are unsure about their insurance companies The GIAJ established an "the Center for Searching Earthquake Insurance Contracts" for customers who were unsure about which insurers their earthquake insurance and other nonlife insurance contracts were concluded with because they had lost their insurance policies, due to the disaster and other reasons. It helped confirm customers' non-life insurance companies through the specially designated free telephone services and the web page. In the same manner, each member company also dealt with inquiries from customers who were unsure about their insurance companies. (3) Prompt insurance payouts by streamlining loss confirmation procedures and survey of earthquake insurance

Because the tsunami and fires caused losses across large areas of the coastal regions in lwate, Miyagi and Fukushima prefectures, non-life insurance companies carried out a joint loss survey, in what was an industry's first. Non-life insurance companies identified areas with the same level of losses through the joint survey, and identified areas that had sustained devastating damage from the disaster as "total loss areas" using aerial and satellite photography as well as tours of the areas themselves. As a result, by waiving the need for onsite inspections, member companies promptly paid total earthquake insurance claims for earthquake insurance contracts in total loss areas. To facilitate claims by customers, the GIAJ also published the total loss area on its website.

(4) Simpler procedures for earthquake insurance claims

In conducting an earthquake loss survey on wooden buildings and on furniture in such buildings, in addition to onsite inspections, non-life insurance companies adopted a loss inspection in which, provided certain requirements are met, onsite inspections are waived and the loss is inspected based on photos taken by customers and other self-reported documents. They also conducted inspections based on self-reported documents for claims in the no-entry zone and other areas where entries were limited in the wake of the accident at the Fukushima Daiichi Nuclear Power Plant.

(5) Donation of the relief money

To help support people in the areas affected by the Great East Japan Earthquake, the GIAJ received donations from 26 member companies and donated relief money of 1 billion yen to the Japanese Red Cross Society.

2. Initiatives taken by JER

JER's mission and role in the face of major disasters

Our mission in the face of major disasters is to financially facilitate prompt insurance payouts by non-life insurance companies through "reinsurance payouts" to support the early reconstruction of the lives of policyholders in the afflicted areas.





Prompt reinsurance payment

To promptly make reinsurance payouts to non-life insurance companies, we established an Earthquake Disaster Countermeasures Headquarters on the day the Great East Japan Earthquake took place, and took steps to promptly secure funds and make reinsurance payouts based on approximate projections, in cooperation with non-life insurance companies and the government. As a result, we made reinsurance payouts of <u>approximately 1,257.9 billion yen for approximately 780,000 policies</u>^(Note) by the end of March 2014.

(Note) The figures do not include reinsurance payouts related to aftershocks and other earthquakes.

Securing funds promptly

- ✓ Preparation of <u>approximately 322.4 billion yen</u> in cash by selling assets within 20 days of the occurrence of the earthquake (March 31, 2011).
- Receipt of reinsurance payouts of <u>approximately 426.8 billion yen</u> (based on approximate projections) from the government within 73 days of the occurrence of the earthquake (May 23, 2011).

Because the earthquake insurance system is a system whose income and expenditures are designed to be balanced out after a long period of time, all premiums received, after deducting necessary expenses, are individually set aside as reserves by non-life insurance companies and the government.

Insurance claims paid to policyholders affected by the earthquake were funded from these reserves. To promptly secure funds for reinsurance payouts to non-life insurance companies, we quickly started to sell our reserve assets from the first business day after the occurrence of the earthquake. At the same time, cooperating with the government, we flexibly requested the government's reinsurance payouts and implemented procedures for receiving the payments.



Reinsurance payouts based on approximate projections

 Provision of funds of <u>approximately 968.6 billion yen</u> to non-life insurance companies within 75 days of the earthquake (May 25, 2011).

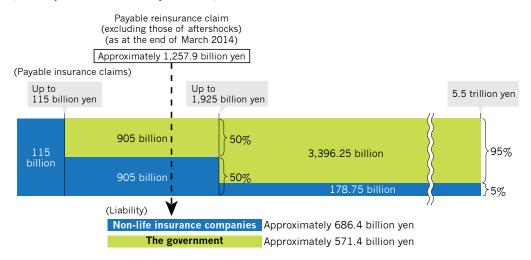
To facilitate prompt insurance payouts by non-life insurance companies to policyholders, we made reinsurance payouts based on approximate projections for the first time since the establishment of Japan's earthquake insurance system.

Payments based on approximate projections is a system in which estimated reinsurance payouts based on rough projections on the amount of damage incurred by the relevant earthquake. The system is designed to make it possible to provide in advance the funds necessary for insurance payouts to non-life insurance companies before they actually pay insurance claims to policyholders who are afflicted by an earthquake.

STATUS OF THE BURDEN OF LIABILITIES ASSOCIATED WITH THE GREAT EAST JAPAN EARTHQUAKE

The reinsurance scheme for the Great East Japan Earthquake and the share of liabilities for the damage from the earthquake between non-life insurance companies and the government are as follows:

Reinsurance scheme at the time when the Great East Japan Earthquake took place (from April 1, 2009 to May 1, 2011)



LIABILITY LIMIT

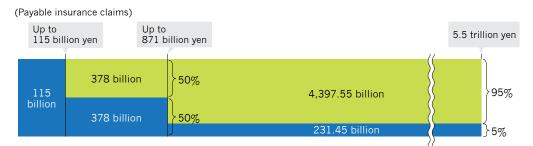
Non-life insurance companies (including JER)	1,198.75 billion yen
The government	4,301.25 billion yen
Total	5,500.00 billion yen



MODIFICATION OF THE REINSURANCE SCHEME AFTER THE GREAT EAST JAPAN EARTHQUAKE

Reserves of non-life insurance companies noticeably decreased with the burden of liabilities after the Great East Japan Earthquake. As a result, to reinforce the continuity and the stability of the scheme to deal with large-scale earthquakes in the future, the reinsurance scheme was revised on May 2, 2011, as shown below.

Reinsurance scheme after the Great East Japan Earthquake took place (from May 2, 2011 to April 5, 2012)



LIABILITY LIMIT

Non-life insurance companies (including JER)	724.45 billion yen
The government	4,775.55 billion yen
Total	5,500.00 billion yen

Note: Please refer to page 22 for information on the mechanism of reinsurance and the latest reinsurance scheme.

STATUS OF REINSURANCE PAYMENTS ASSOCIATED WITH THE GREAT EAST JAPAN EARTHQUAKE

(As of March 31, 2014)

BY PREFECTURES

Region		No. of policies	Reinsurance claims (million yen)	
Hokkaido		1,454	1,666	
	Aomori	8,199	5,210	
Tohoku	Iwate	26,599	57,649	
	Miyagi	244,286	556,600	
	Akita	2,221	1,248	
	Yamagata	3,925	3,107	
	Fukushima	75,526	158,894	
	Subtotal	360,756	782,712	

Region		No. of policies	Reinsurance claims (million yen)	
	Ibaraki	106,176	155,924	
	Tochigi	38,309	44,338	
	Gunma	8,812	7,697	
	Saitama	37,844	29,225	
	Chiba	96,570	115,291	
Kanto,	Tokyo	101,240	94,789	
Koshinetsu, Shizuoka	Kanagawa	24,006	20,319	
omzaoka	Niigata	1,537	1,374	
	Yamanashi	4,467	2,877	
	Nagano	406	561	
	Shizuoka	1,044	772	
	Subtotal	420,411	473,173	
0	ther prefectures	410	359	
Total		783,031	1,257,911	

Note 1: The number of policies represents the number of insurance policies of earthquake insurance contracts, under which insurance claims were paid.

2: The figures do not include reinsurance payouts related to aftershocks.

BY PROPERTIES AND LOSS CATEGORIES

Tohoku region

	Buildings		Personal property		Total	
	No. of properties	Reinsurance claims (million yen)	No. of properties	Reinsurance claims (million yen)	No. of properties	Reinsurance claims (million yen)
Total loss	22,865	206,486	13,151	43,338	36,016	249,825
Half loss	64,708	302,460	75,609	120,885	140,317	423,345
Partial loss	192,900	101,864	46,318	7,676	239,218	109,540
Total	280,473	610,811	135,078	171,900	415,551	782,712

Non-Tohoku region

	Buildings		Personal property		Total	
	No. of properties	Reinsurance claims (million yen)	No. of properties	Reinsurance claims (million yen)	No. of properties	Reinsurance claims (million yen)
Total loss	5,002	46,822	684	2,220	5,686	49,042
Half loss	33,434	159,963	34,419	61,018	67,853	220,981
Partial loss	312,935	187,070	97,572	18,104	410,507	205,175
Total	351,371	393,855	132,675	81,344	484,046	475,199

Note 1: The number of properties represents the number of properties (by building and personal property) under the earthquake insurance contracts, whose insurance claims were paid.

2: The figures do not include reinsurance payouts related to aftershocks.