RESPONSE TO THE GREAT EAST JAPAN EARTHQUAKE

At 2:46 p.m. on March 11, 2011, the largest earthquake in recorded Japanese history, with a magnitude of 9.0 on the Richter scale, struck off the coast of Sanriku, causing unprecedented damage to the Tohoku and Kanto regions, with violent tremors and a massive tsunami. The Japan Meteorological Agency named this earthquake, "The 2011 off the Pacific coast of Tohoku Earthquake," while the Japanese government decided to collectively call the disaster "The Great East Japan Earthquake," which referred to the damage caused by the earthquake, the subsequent tsunami, and aftershocks.

Responding to this devastating disaster, the non-life insurance industry and the Japanese government were united to take initiatives to promptly and steadily make insurance payouts to support the reconstruction of the lives of policyholders.

SUMMARY OF THE GREAT EAST JAPAN EARTHQUAKE

Outlook of the Earthquake

(i) Date and Time: Friday, March 11, 2011, 14:46 JST (05:46 UTC)

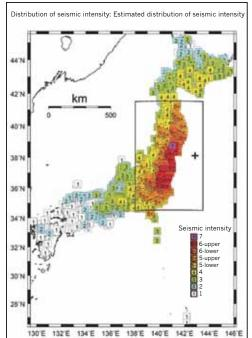
- (ii) Hypocenter: Sanriku-oki (N38.1, E142.5)
- (iii) Depth: 24 km
- (iv) Magnitude: 9.0
- (v) JMA Seismic Intensity:

The intensity of 7 was recorded in Kurihara City, Miyagi Prefecture, and the intensity of a 6-upper was recorded in 34 cities and towns in four prefectures of Miyagi, Fukushima, Ibaraki and Tochigi, in addition to a wide area of Japan from Hokkaido to Kyushu, mainly in the eastern part of Japan, where the intensity of between a 6-lower and 1 was recorded.

(vi) Number of aftershocks:

The number of aftershocks so far (as at noon, March 8, 2012) is as follows.

| Maximum seismic intensity | No. of aftershocks | | |
|---------------------------|--------------------|--|--|
| 6-upper | 2 | | |
| 6-lower | 2 | | |
| 5-upper | 10 | | |
| 5-lower | 33 | | |
| 4 | 184 | | |







Summary of damage (as of March 11, 2013)

| (i) Casualties: | Death: | 18,493 people |
|--------------------------|---------------------|----------------|
| | Missing: | 2,683 people |
| | Injured: | 6,217 people |
| (ii) Residential damage: | Total collapse: | 128,801 houses |
| | Half collapse: | 269,675 houses |
| | Partially collapse: | 756,814 houses |

* Prepared by JER based on "Monthly Report on Earthquakes and Volcanoes in Japan, March 2011" of the Japan Meteorological Agency and "The 2011 off the Pacific coast of Tohoku Earthquake (the Great East Japan Earthquake) (No. 147)" of the Fire and Disaster Management Agency

INITIATIVES TAKEN IN THE WAKE OF THE GREAT EAST JAPAN EARTHQUAKE

1. Initiatives taken by the non-life insurance industry

To carry out the social mission of earthquake insurance, "Contribute to establishing a stable living for the victims," the General Insurance Association of Japan (the "GIAJ") established an "Earthquake Insurance Central Command," and the non-life insurance industry united across all member companies to take the initiatives described below. As a result, as of May 31, 2012, the overall non-life insurance industry paid earthquake insurance of approximately 1,234.5 billion yen.

(1) Enhancement of information provision to customers

The GIAJ prepared posters (approximately 80,000 sheets) and leaflets (approximately 546,000 copies) that presented inquiry addresses and telephone numbers of non-life insurance companies, and presented and distributed them mainly to municipal government offices and evacuation centers. It also published a list of inquiry addresses of member companies in 18 newspapers, while it broadcast 500 radio commercial messages about the inquiry addresses of the GIAJ, and released advertising (on 12 regional television stations in affected areas) to encourage policyholders to make earthquake insurance claims. Moreover, it introduced special measures to the no-entry zone and other areas in the wake of the accident at the Fukushima Daiichi Nuclear Power Plant, and published payments of earthquake insurance in two newspapers in Fukushima Prefecture.

(2) Strengthening support for customers who are unsure about their insurance companies The GIAJ established an "the Center for Searching Earthquake Insurance Contracts" for customers who were unsure about which insurers their earthquake insurance and other nonlife insurance contracts were concluded with because they had lost their insurance policies, due to the disaster and other reasons. It helped confirm customers' non-life insurance companies through the specially designated free telephone services and the web page. In the same manner, each member company also dealt with inquiries from customers who were unsure about their insurance companies. (3) Prompt insurance payouts by streamlining loss confirmation procedures and survey of earthquake insurance

Because the tsunami and fires caused losses across large areas of the coastal regions in lwate, Miyagi and Fukushima prefectures, non-life insurance companies carried out a joint loss survey, in what was an industry's first. Non-life insurance companies identified areas with the same level of losses through the joint survey, and identified areas that had sustained devastating damage from the disaster as "total loss areas" using aerial and satellite photography as well as tours of the areas themselves. As a result, by waiving the need for onsite inspections, member companies promptly paid total earthquake insurance claims for earthquake insurance contracts in total loss areas. To facilitate claims by customers, the GIAJ also published the total loss area on its website.

(4) Simpler procedures for earthquake insurance claims

In conducting an earthquake loss survey on wooden buildings and on furniture in such buildings, in addition to onsite inspections, non-life insurance companies adopted a loss inspection in which, provided certain requirements are met, onsite inspections are waived and the loss is inspected based on photos taken by customers and other self-reported documents. They also conducted inspections based on self-reported documents for claims in the no-entry zone and other areas where entries were limited in the wake of the accident at the Fukushima Daiichi Nuclear Power Plant.

(5) Donation of the relief money

To help support people in the areas affected by the Great East Japan Earthquake, the GIAJ received donations from 26 member companies and donated relief money of 1 billion yen to the Japanese Red Cross Society.

2. Initiatives taken by JER

JER's mission and role in the face of major disasters

Our mission in the face of major disasters is to financially facilitate prompt insurance payouts by non-life insurance companies through "reinsurance payouts" to support the early reconstruction of the lives of policyholders in the afflicted areas.





Prompt reinsurance payment

To promptly make reinsurance payouts to non-life insurance companies, we established an Earthquake Disaster Countermeasures Headquarters on the day the Great East Japan Earthquake took place, and took steps to promptly secure funds and make reinsurance payouts based on approximate projections, in cooperation with non-life insurance companies and the government. As a result, we made reinsurance payouts of <u>approximately 1,243.9 billion yen for approximately 760,000 policies</u>^(Note) by the end of March 2013.

(Note) The figures do not include reinsurance payouts related to aftershocks and other earthquakes.

Securing funds promptly

- ✓ Preparation of <u>approximately 322.4 billion yen</u> in cash by selling assets within 20 days of the occurrence of the earthquake (March 31, 2011).
- Receipt of reinsurance payouts of <u>approximately 426.8 billion yen</u> (based on approximate projections) from the government within 73 days of the occurrence of the earthquake (May 23, 2011).

Because the earthquake insurance system is a system whose income and expenditures are designed to be balanced out after a long period of time, all premiums received, after deducting necessary expenses, are individually set aside as reserves by non-life insurance companies and the government.

Insurance claims paid to policyholders affected by the earthquake were funded from these reserves. To promptly secure funds for reinsurance payouts to non-life insurance companies, we quickly started to sell our reserve assets from the first business day after the occurrence of the earthquake. At the same time, cooperating with the government, we flexibly requested the government's reinsurance payouts and implemented procedures for receiving the payments.



Reinsurance payouts based on approximate projections

 Provision of funds of <u>approximately 968.6 billion yen</u> to non-life insurance companies within 75 days of the earthquake (May 25, 2011).

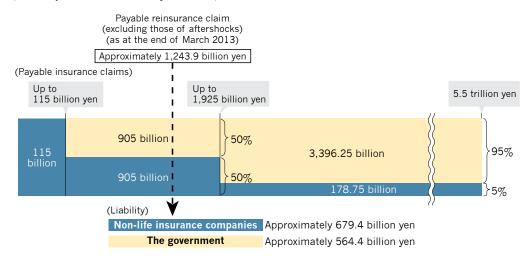
To facilitate prompt insurance payouts by non-life insurance companies to policyholders, we made reinsurance payouts based on approximate projections for the first time since the establishment of Japan's earthquake insurance system.

Payments based on approximate projections is a system in which estimated reinsurance payouts based on rough projections on the amount of damage incurred by the relevant earthquake. The system is designed to make it possible to provide in advance the funds necessary for insurance payouts to non-life insurance companies before they actually pay insurance claims to policyholders who are afflicted by an earthquake.

STATUS OF THE BURDEN OF LIABILITIES ASSOCIATED WITH THE GREAT EAST JAPAN EARTHQUAKE

The reinsurance scheme for the Great East Japan Earthquake and the share of liabilities for the damage from the earthquake between non-life insurance companies and the government are as follows:

Reinsurance scheme at the time when the Great East Japan Earthquake took place (from April 1, 2009 to May 1, 2011)



LIABILITY LIMIT

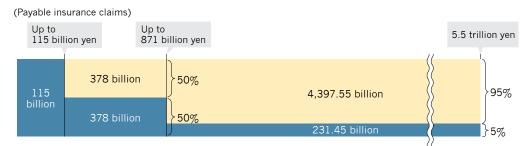
| Non-life insurance companies (including JER) | 1,198.75 billion yen |
|--|----------------------|
| The government | 4,301.25 billion yen |
| Total | 5,500.00 billion yen |



MODIFICATION OF THE REINSURANCE SCHEME AFTER THE GREAT EAST JAPAN EARTHQUAKE

Reserves of non-life insurance companies noticeably decreased with the burden of liabilities after the Great East Japan Earthquake. As a result, to reinforce the continuity and the stability of the scheme to deal with large-scale earthquakes in the future, the reinsurance scheme was revised on May 2, 2011, as shown below.

Reinsurance scheme after the Great East Japan Earthquake took place (from May 2, 2011 to April 5, 2012)



LIABILITY LIMIT

| Non-life insurance companies (including JER) | 724.45 billion yen |
|--|----------------------|
| The government | 4,775.55 billion yen |
| Total | 5,500.00 billion yen |

Note: Please refer to page 22 for information on the mechanism of reinsurance and the latest reinsurance scheme.

STATUS OF REINSURANCE PAYMENTS ASSOCIATED WITH THE GREAT EAST JAPAN EARTHQUAKE

(As of March 31, 2013)

BY PREFECTURES

| Region | | No. of policies | Reinsurance claims (million yen) | |
|----------|-----------|-----------------|----------------------------------|--|
| Hokkaido | | 1,204 | 1,354 | |
| | Aomori | 7,912 | 5,072 | |
| Tohoku | Iwate | 26,254 | 57,389 | |
| | Miyagi | 243,724 | 555,569 | |
| | Akita | 2,109 | 1,190 | |
| | Yamagata | 3,662 | 2,933 | |
| | Fukushima | 74,977 | 158,063 | |
| | Subtotal | 358,638 | 780,219 | |

| | Region | No. of policies | Reinsurance claims (million yen) |
|---------------------------|-----------|-----------------|----------------------------------|
| | Ibaraki | 105,129 | 155,145 |
| - | Tochigi | 37,601 | 43,839 |
| - | Gunma | 8,519 | 7,489 |
| - | Saitama | 35,893 | 27,945 |
| - | Chiba | 92,542 | 112,632 |
| Kanto, | Tokyo | 96,531 | 91,047 |
| Koshinetsu, · Shizuoka | Kanagawa | 21,881 | 18,942 |
| omzuona | Niigata | 1,460 | 1,300 |
| | Yamanashi | 3,686 | 2,422 |
| | Nagano | 354 | 487 |
| | Shizuoka | 976 | 735 |
| | Subtotal | 404,572 | 461,987 |
| Other prefectures | | 378 | 343 |
| Total | | 764,792 | 1,243,904 |

Note 1: The number of policies represents the number of insurance policies of earthquake insurance contracts, under which insurance claims were paid.

2: The figures do not include reinsurance payouts related to aftershocks.

BY PROPERTIES AND LOSS CATEGORIES

Tohoku region

| | Buildings | | Personal property | | Total | |
|--------------|----------------------|--|----------------------|--|----------------------|--|
| | No. of properties | Reinsurance claims (million yen) | No. of properties | Reinsurance claims (million yen) | No. of properties | Reinsurance claims (million yen) |
| Total loss | 22,822 | 206,120 | 13,135 | 43,283 | 35,957 | 249,404 |
| Half loss | 64,465 | 301,433 | 75,480 | 120,715 | 139,945 | 422,148 |
| Partial loss | 191,258 | 101,019 | 46,112 | 7,647 | 237,370 | 108,666 |
| Total | 278,545 | 608,572 | 134,727 | 171,646 | 413,272 | 780,219 |

Non-Tohoku region

| | Buildings | | Personal property | | Total | |
|--------------|----------------------|--|----------------------|--|----------------------|--|
| | No. of properties | Reinsurance claims (million yen) | No. of properties | Reinsurance claims (million yen) | No. of properties | Reinsurance claims (million yen) |
| Total loss | 4,981 | 46,549 | 683 | 2,218 | 5,664 | 48,768 |
| Half loss | 33,112 | 158,324 | 34,312 | 60,839 | 67,424 | 219,163 |
| Partial loss | 297,895 | 177,966 | 95,911 | 17,787 | 393,806 | 195,753 |
| Total | 335,988 | 382,839 | 130,906 | 80,845 | 466,894 | 463,685 |

Note 1: The number of properties represents the number of properties (by building and personal property) under the earthquake insurance contracts, whose insurance claims were paid.

2: The figures do not include reinsurance payouts related to aftershocks.